600AJ ARTICULATING BOOM LIFT



Performance

Platform Height 60 ft 7 in. 18.47 m Horizontal Outreach 39 ft 9 in. 12.10 m Up and Over Clearance 26 ft 7 in. 8.1 m 360 Degrees Continuous Swing Platform Capacity 500 lb 227 kg Platform Rotator 180 Degrees Hydraulic Jib Range of Articulation 130 Degrees (+70, -60) Weight 600AJ 22,691 lb 10,292 kg 600AJ Narrow 24,200 lb 10,977 kg Max. Ground Bearing Pressure 600AJ 5.25 kg/cm2 75 psi 600AJ Narrow 6.6 kg/cm2 94 psi Drive Speed 2WD 6.8 kph 4.25 mph Drive Speed 4WD 4.25 mph 6.8 kph Gradeability 2WD 30% Gradeability 4WD 45% Tilt Cut Out 4 Degrees Axle Oscillation 8 in. 0.2 m Turning Radius Inside/Outside 10 ft. 11 in./17 ft. 7in. 3.33 m/5.36 m 2WS 4WS 5 ft. 6 in./11 ft. 8 in. 1.68 m/3.56 m Narrow Models

Standard Specifications

Power Source

4WS

Dual Fuel Engine		
Ford MSG425	84 hp	62 kw
Diesel Engine		
Deutz D2011L04	49 hp	36.5 kw
Fuel Tank Capacity	30 gal.	113.6 L
Deutz D2011L04	'	

5 ft. 7 in./11 ft. 2 in.

Hydraulic System

Capacity 30.6 gal.Auxiliary Power 12V DC

Tires

Standard IN355/55D-6.25 Foam Filled
 Narrow Models 36x14-20 Solid Tires

Standard Features

- · Oscillating Axle
- 180 Degree Hydraulic Platform Rotator
- 110V-AC Receptacle in the Platform
- 4 Degree Tilt Alarm/Indicator Light
- · Swing-Out Engine Tray
- 12V-DC Auxiliary Power
- Hourmeter
- Horn
- Control ADE® System

- Proportional Controls
- Gull-Wing Engine Hood

1.7 m/3.4 m

115.8 L

- Platform Console Machine
- Status Light Panel*
- Status Light ranei
- · Lifting/Tie Down Lugs
- All Motion Alarm
- Glow Plugs (Diesel Engines)
- Load Sensing System
- SkyGuard SkyLine™



Accessories & Options

- Platform: 36 x 72 in. (0.91 x 1.83 m)
- Fall Arrest Platform, Rear Entry: 36 x 96 in. (0.91 x 2.44 m)
- Self-Closing Gate
- SkySense™
- · Soft Touch System
- Operator Tool Tray
- 43.5 lb (19.7 kg) Propane Tank
- Cold Weather Start Kit1
- Hostile Environment Kit²
- Light Package³
- Flashing Amber Beacon
- Arctic Package⁴
- · Accessory Packages:
 - -- SkyPower®
 - -- SkyWelder®

- 1. Includes glow plugs (Diesel), battery heater, oil tank heater.
- 2. Includes console cover, boom wipers and cylinder bellows.
- 3. Includes head and tail lights, platform worklights and beacon.
- 4. Includes arctic hydraulic hoses (drive and steer only) and main boom cable, arctic hydraulic oil, extreme cold engine oil, fuel conditioner, engine block heater, battery blanket, glow plugs, hydraulic tank heater, and oversized footswitch.

Note: Some options may increase lead time, and some option combinations may not be available.

Additional accessories and options available via JLG Aftermarket.

 $^{^{\}star} \ Provides \ indicator \ lights \ at \ platform \ control \ console \ for \ system \ distress, 5 \ degree \ tilt \ light, \ and \ foot \ switch \ status.$

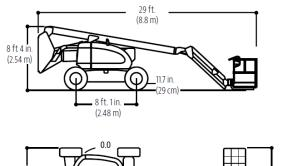
600AJARTICULATING BOOM LIFT

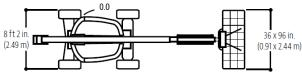


Dimensions

All dimensions are approximate.

600AJ

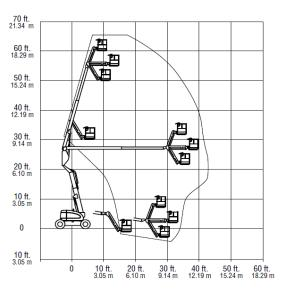




Reach Diagram

600AJ

Part No.: 3131120 R1219_A92.20-ROA March 2020



The JLG "1 & 5" Warranty

We provide coverage for one (1) full year, and cover all specified major structural components for five (5) years. Due to continuous product improvements, we reserve the right to make specification and/or equipment changes without prior notification. This machine meets or exceeds applicable ANSI and CSA requirements based on machine configuration as originally manufactured for intended applications. Please reference the serial number plate on the machine for additional information.



Rest of Asia Office Oshkosh-JLG (S) Technology Equipment Pte Ltd

35 Tuas Ave 2, Singapore 639464 Phone: +65 6591 9368 Fax: +65 6591 9045 Email: jlgasia@jlg.com

www.jlg.com

An Oshkosh Corporation Company